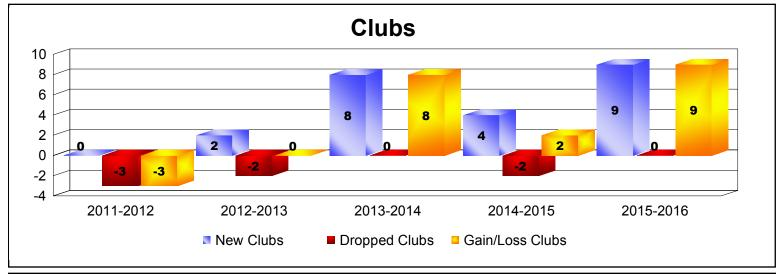
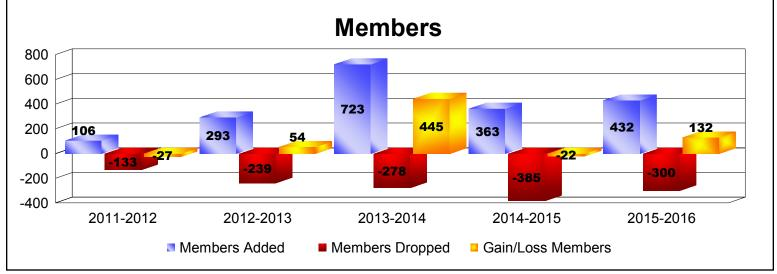
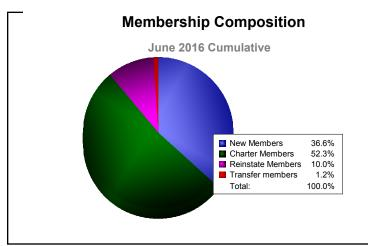
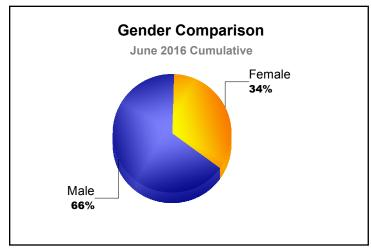
District 404 B1 As of June 2016 Cumulative

Year	New Clubs	Dropped Clubs	Gain/ Loss Clubs	New Members	Charter Members	Reinstate Members	Transfer Members	Total Member Added	Total Members Dropped	Gain/ Loss Members
2011-2012	0	-3	-3	94	0	12	0	106	-133	-27
2012-2013	2	-2	0	202	40	49	2	293	-239	54
2013-2014	8	0	8	443	238	32	10	723	-278	445
2014-2015	4	-2	2	242	88	32	1	363	-385	-22
2015-2016	9	0	9	158	226	43	5	432	-300	132
Average	5	-1	3	228	118	34	4	383	-267	116









MBR0065 Page 1 of 1 9/15/2016 10:45:06AM